Precision vise for 5 axis machine tools "GENIUS" & SinterGrip



GENIUS VISE

pag. **5**. 5



ACCESSORIES

pag. **5**. 6



Spare parts

pag. **5**. 10

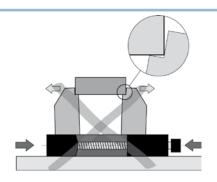


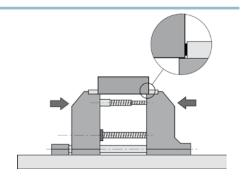
"GENIUS"

5 ARE ITS MAIN FEATURES

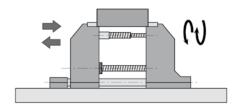
1

The clamping force (up to 40 kN) is generated right where it is needed: at the part.



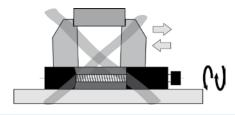


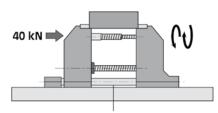
Thanks to its own expanding screw, GENIUS can clamp workpieces up to 200 mm with just one set-up.



Unlike traditional vises, GENIUS clamps the workpieces by means of traction clamping.

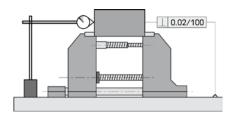
3

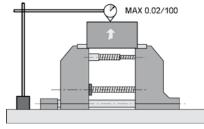




GENIUS is the first vise designed for 5 axis-machine tools that can be used for high precision milling operations.

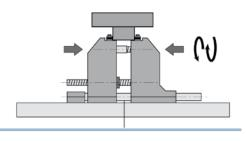
Ч





5

The movement of the jaws is not on a base, but on hardened and ground shafts. This allows for quicker and more accurate positioning of both the same axis with the centre of the machine tool pallet.





'GENIUS" & SinterGrip Precision vise for 5 axis machine tools

SinterGrip: the New Choice

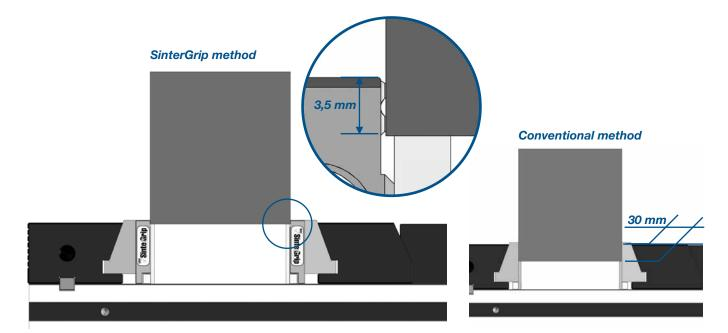
Our new patented product **SinterGrip** is born to satisfy the current need to clamp a workpiece for very few millimeters (with SinterGrip 3,5 mm clamping surface), and this for the following reasons:

- In order to machine the workpiece completely in a single operation (especially for 5 axis machines);
- In order to save money for the raw materials, especially when they have a big impact on the price (aluminum, titanium, etc.)

Indirectly to these reasons, and in order to improve the performance of the machine tool and the tools

higher cutting speed + higher feed rate = bigger volume of metal removed = less time to machine the workpiece

the market requires safe clamping, which could at the same time possibly avoid the deformations of the piece itself.





Only 3,5 mm clamping surface, no need of pre-machining the workpiece, clamping stability, higher cutting rate: SinterGrip brings only advantages compared to the traditional systems.

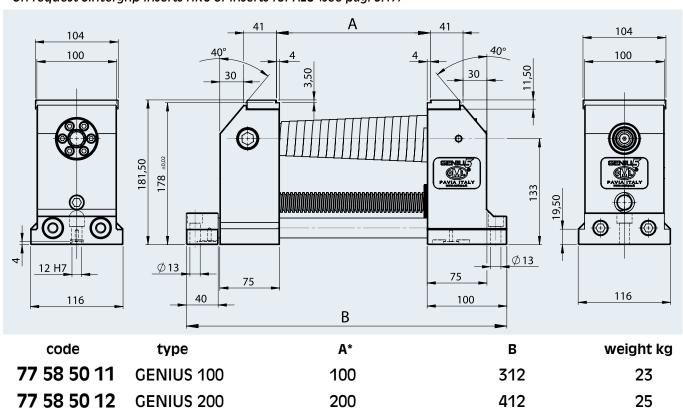
On the contrary, traditional systems need, for the clamping of the workpiece, a bigger clamping surface, with the result of waste of raw materials and greater possibility of deformation of the workpiece.

"GENIUS" & SinterGrip

GENIUS vise with wrench, pair of positioning keys and Sintergrip inserts STD for steel*



* On request Sintergrip inserts HRC or inserts for ALU (see pag. S.17)



Special opening "A" upon request

Special applications upon request

"GENIUS"

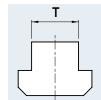


58 50 50 00 work stop

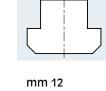


58 50 41 19 pair of smooth/grooved jaws



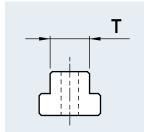


pair of clamps, complete with screw and T-nuts



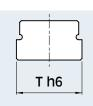
code mm 14 mm 16 mm 18 mm 20 mm 22 58 02 27 92 58 02 27 93 58 02 27 94 58 02 27 95 58 02 27 96 58 02 27 97





pair of nuts complete with screws M12	codice	T mm
	58 50 25 93	14
	58 50 25 94	16
	58 50 25 95	18
	58 50 25 96	20
	58 50 25 97	22





pair of positioning key

mm 12 h6 mm 14 h6 mm 16 h6

58 01 15 93

code mm 18 h6 58 01 15 94 58 01 15 95

mm 20 h6 58 01 15 96

mm 22 h6 58 01 15 97



51 50 10 06

58 01 15 92

torque wrench



working example with "grippers"






working example with SinterGrip



GENIU5





Spare parts

"GENIUS"



58 45 15 19

pair of jaws for Sintergrip (Sintergrip inserts: pag. S.17)



58 50 42 19 (old)

pair of jaws with grippers



51 99 20 08 (old)

round gripper



51 50 29 10

clamping key



71 29 02 18

telescopic stainless steel carter

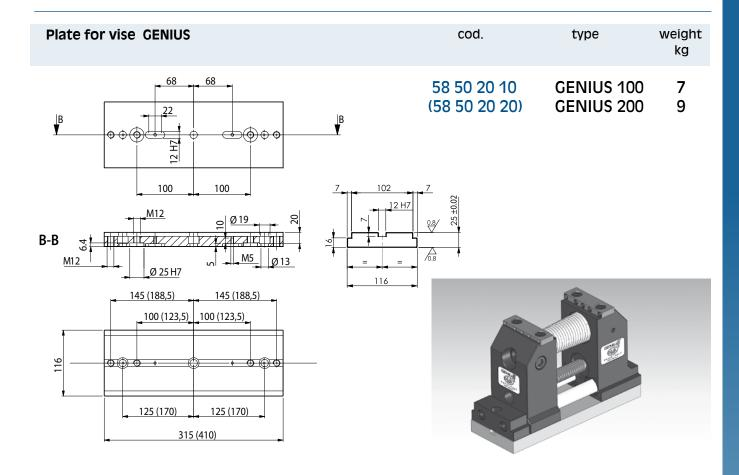


77 58 50 10

spindle group

Spare parts

"GENIUS"



"GENIUS"

Examples of use

